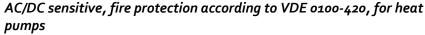


# DATA SHEET

# residual current circuit-breaker DFS 4 o63-4/o,3o-HP



Article number 09146805





#### **Function**

Residual current circuit-breakers (RCCBs) are components for implementing protective measure "Automatic disconnection of the power supply" as per VDE 0100 part 410 or corresponding international installation regulations. Devices in the DFS 4 series are compact four-pole residual current circuit-breakers for single-phase or three-phase networks. In the standard version, they only occupy four division units. The AC/DC-sensitive switches detect smooth DC residual currents and all other residual currents in accordance with DIN VDE 0664-400. Switches of the HP (Heat Pump) series have been specially developed for the protection of heat pumps. The protection level of the AC/DC sensitive residual current circuit breaker meets all requirements of heat pump manufacturers. In addition, the HP-optimised short-time delay ensures increased system availability. Devices in the standard design are intended for monitoring circuits with a rated voltage of 230 V, 400 V and a rated frequency of 50 Hz.

#### **Features**

AC/DC sensitive for residual currents with frequencies and mixed frequencies from o Hz to 20 kHz, fire protection according to VDE 0100-420, complete functionality with mains voltages from at least 50 V AC on any two active conductors, high short-circuit resistance, ouble-sided double-decker terminals for large conductor cross-section and busbar connection, switching position indicator, multifunction control toggle with three positions: "on", "off", "triggered", any neutral conductor position

#### Mounting

quick fastening to mounting rail, any installation position, supply preferably from above

### **Applications**

RCCBs of the variant HP are suitable for private, commercial and industrial installations with TN-S-, TT- and TN-C-S systems which use heat pumps.

#### Notes

suitable for use in 50 Hz AC networks, not intended for use on the output side of controlled electrical equipment such as frequency converters

#### Accessories

automatic reclosing devices DFA, terminal caps KA, information stickers HAS, auxiliary switches DHi, restart locks DFS WES, software DBS

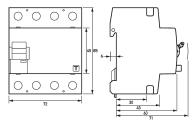
## Technical Data

Technical Data	DFS 4 063-4/0,30-HP
Series	DFS 4 HP
Number of poles	4
Residual current type	B+
Rated current (AC)	6 <sub>3</sub> A
Rated residual current I∆n	o.3 A
Short-time delayed	true
Selective	false
min. Operating voltage range of test circuit	200 V
max. Operating voltage range of test circuit	440 V

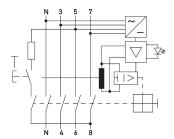
Technical Data	DFS 4 063-4/0,30-HP
Minimum rated operating voltage (Type A/AC operation)	o V AC
Minimum rated operating voltage (Type B operation)	50 V AC
Non-trip time	13 ms
Tripping frequency	o Hz 20 kHz
Maximum disconnection times	1 · I∆n: ≤ 300 ms; 5 · I∆n: ≤ 40 ms
Internal consumption	max. 1.3 W
	load circuit
Specification	load disconnect contact
min. Contact opening	4 mm
Rated voltage (AC)	230 V, 400 V
Rated current (AC)	63 A
Rated short-circuit current	6 kA
Surge current strength	3 kA
max. Total rated switching capacity	6 <sub>3</sub> 0 A
Rated insulation voltage	400 V
Rated impulse withstand voltage	4 kV
Rated frequency	50 Hz
Current heat loss per current	3.1 W
path	3.1 VV
Thermal Backup-fuse OCPD	63 A
Short-circuit backup-fuse SCPD	100 A
Back-up fuse type	gG
24ck op 105c c/pc	screw-type terminal top and bottom (load circuit)
Neutral conductor position	left
Protection against direct contact	DGUV V3, VDE o660-514, finger and back-of-hand proof
Connection C1 Maximum number of conductors per terminal	2 (conductors of same type and cross-section)
Cross section solid	1-wire: 1.5 mm <sup>2</sup> 50 mm <sup>2</sup> ; 2-wire: 1.5 mm <sup>2</sup> 16 mm <sup>2</sup>
Connecting capacity flexible	1-wire: 1.5 mm <sup>2</sup> 50 mm <sup>2</sup> ; 2-wire: 1.5 mm <sup>2</sup> 16 mm <sup>2</sup>
Cross section stranded	1-wire: 1.5 mm <sup>2</sup> 50 mm <sup>2</sup> ; 2-wire: 1.5 mm <sup>2</sup> 16 mm <sup>2</sup>
Cross section AWG, solid	15 1
Cross section AWG, stranded	15 1
Cross section AWG, flexible	15 1
Cross section AWG, flexible with ferrule	15 1
Tightening torque	2.5 Nm 3 Nm
	General data
Operating position	optional
max. Operating altitude above MSL	2000 m
Mechanical endurance	min. 4000 cycles
Electrical endurance	min. 2000 cycles
	1
	normal environmental conditions
Surrounding atmosphere	normal environmental conditions -35 °C 75 °C
Surrounding atmosphere Storage temperature	-35 °C 75 °C
Surrounding atmosphere Storage temperature Ambient temperature	-35 °C 75 °C -25 °C 40 °C
Surrounding atmosphere Storage temperature	-35 °C 75 °C

Technical Data	DFS 4 063-4/0,30-HP
Housing material	thermoplastic
Protection class	IP20 (installed: IP40)
sealable	true
Width	72 mm
Height	8 <sub>5</sub> mm
Depth	75 mm
Installation depth	69 mm
Module widths	4
Weight	o.451 kg
Design requirements/Standards	VDE 0664-10, VDE 0664-400, ÖVE/ÖNORM E 8601
Degree of pollution	2
Certifications	VDE

## **Dimensions**



# Wiring example



Dimensional drawing Group view

Wiring diagram